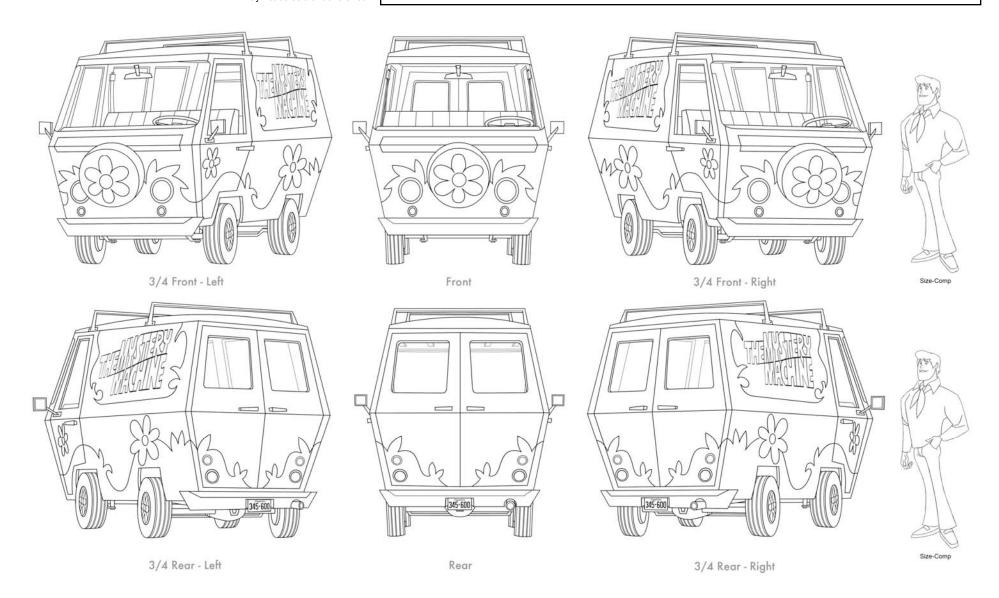


MYSTERY MACHINE - VIEWS 1

345-600

ACT:M | SC: 1

Notes: REVISED 11.03.09



 FILENAME: 345600.MM1.MYSTERY_MACHINE.VIEWS_1
 MAIN MODEL

 REUSE: ☐ Stock ☐ Main Model DESIGN BY: ☐ DOMESTIC STUDIO
 TYPE: PROP
 11/03/09

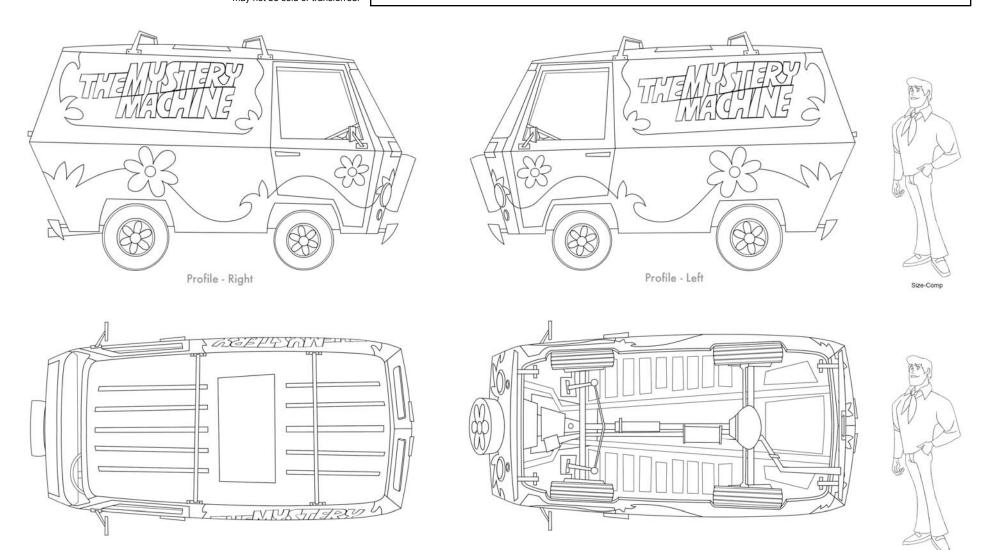


MYSTERY MACHINE - VIEWS 2

345-600

SC: 2 ACT:M

Notes: REVISED



FILENAME: 345600.MM2.MYSTERY_MACHINE.VIEWS_2

Top - View

REUSE: ☐ Stock ☐ Main Model DESIGN BY: DOMESTIC STUDIO

TYPE: PROP

Bottom - View

MAIN MODEL 10/13/09

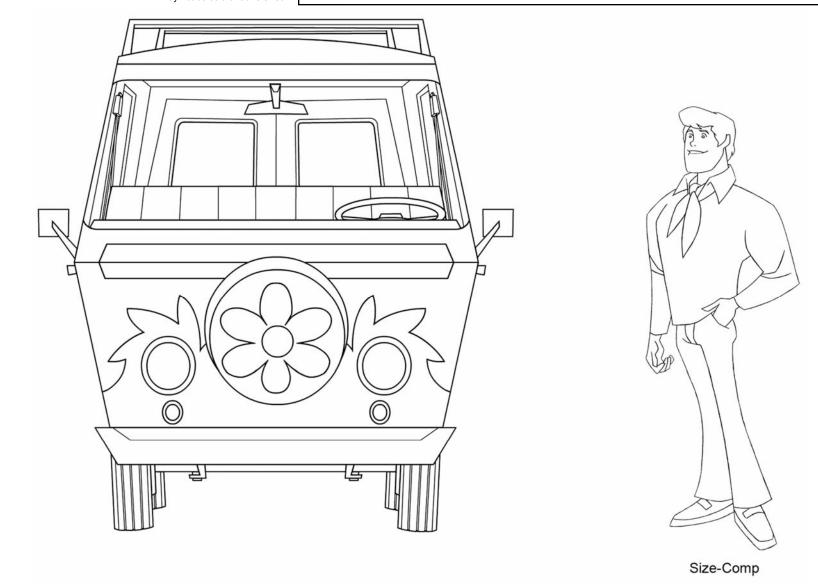
Size-Comp



MYSTERY MACHINE - FRONT

345-600 ACT:M SC: 3

Notes: REVISED 11.03.09




FILENAME: 345600.MM3.MYSTERY_MACHINE.FRONT	MAIN MODEL
REUSE: ☐ Stock ☐ Main Model DESIGN BY: DOMESTIC STUDIO TYPE: PROP	11/03/09



MYSTERY MACHINE - 3/4 FRONT RIGHT

345-600 ACT:M SC: 4

Notes: REVISED 11.03.09



 FILENAME: 345600.MM4.MYSTERY_MACHINE.3_4_FRONT_RIGHT
 MAIN MODEL

 REUSE: ☐ Stock ☐ Main Model ☐ DESIGN BY: ☐ DOMESTIC STUDIO ☐ TYPE: PROP
 11/03/09



This material is the property of WB ANIMATION. It is unpublished & must not be taken from the studio, duplicated or used in any manner, except for production purposes, &

MYSTERY MACHINE - RIGHT SIDE

345-600

SC: 5 ACT:M Notes: may not be sold or transferred.




MAIN MODEL FILENAME: 345600.MM5.MYSTERY_MACHINE.RIGHT_SIDE REUSE: ☐ Stock ☐ Main Model DESIGN BY: _______ DOMESTIC STUDIO 09/01/09 TYPE: PROP



MYSTERY MACHINE - 3/4 REAR RIGHT

345-600 ACT:M SC: 6

Notes: REVISED 11.03.09



FILENAME: 345600.MM6.MYSTERY_MACHINE.3_4_REAR_RIGHT			MAIN MODEL
REUSE: □ Stock ⊠ Main Model	DESIGN BY: DOMESTIC STUDIO	TYPE: PROP	11/03/09




MYSTERY MACHINE - REAR

345-600

ACT:M | SC: 7

Notes: REVISED 11.03.09



FILENAME: 345600.MM7.MYSTERY_MACHINE.REAR			MAIN MODEL
REUSE: ☐ Stock Main Model DESIGN I	BY: DOMESTIC STUDIO	TYPE: PROP	11/03/09



MYSTERY MACHINE - 3/4 REAR LEFT

345-600 ACT:M SC: 8

Notes: REVISED 11.03.09



 FILENAME: 345600.MM8.MYSTERY_MACHINE.3_4_REAR_LEFT
 MAIN MODEL


 REUSE: ☐ Stock ☐ Main Model DESIGN BY: ☐ DOMESTIC STUDIO
 TYPE: PROP
 11/03/09



MYSTERY MACHINE - LEFT SIDE

345-600 ACT:M SC: 9

Notes:



	_
MAIN MODEL	
09/01/09	

FILENAME: 345600.MM9.MYSTERY_MACHINE.LEFT_SIDE

REUSE: ☐ Stock ☐ Main Model DESIGN BY: DOMESTIC STUDIO

TYPE: PROP




MYSTERY MACHINE - 3/4 FRONT LEFT

345-600

ACT:M | SC: 10

Notes: REVISED 11.03.09



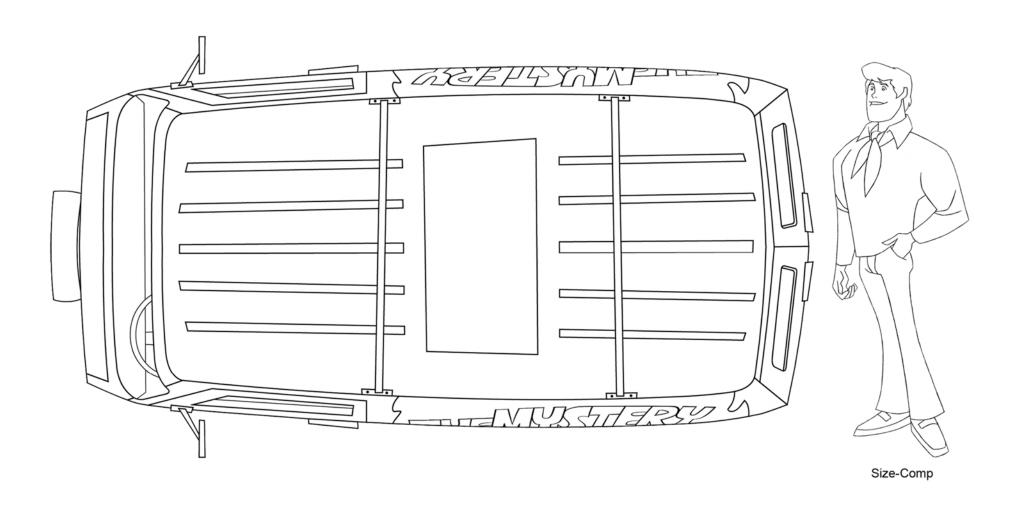
 FILENAME: 345600.MM10.MYSTERY_MACHINE.3_4_FRONT_LEFT
 MAIN MODEL

 REUSE: ☐ Stock ☐ Main Model DESIGN BY: ☐ DOMESTIC STUDIO
 TYPE: PROP
 11/03/09



MYSTERY MACHINE - TOP VIEW

345-600 ACT:M SC: 11



FILENAME: 345600.MM11.MYSTERY_MACHINE.TOP_VIEW			MAIN MODEL
REUSE : ☐ Stock ☑ Main Model	DESIGN BY: DOMESTIC STUDIO	TYPE: PROP	09/01/09



MYSTERY MACHINE - BOTTOM VIEW

345-600 SC: 12

ACT:M

Size-Comp

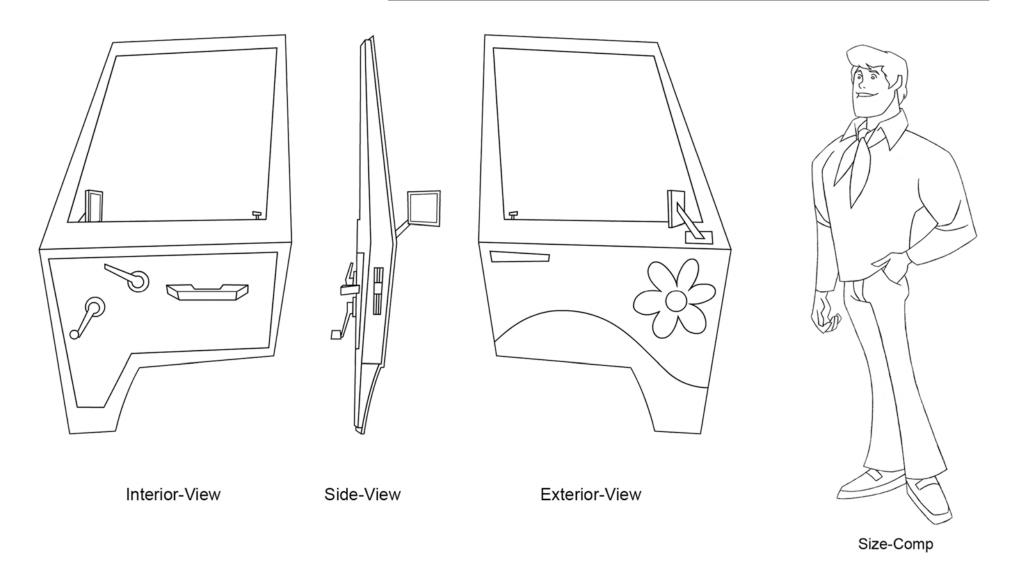
FILENAME: 345600.MM12.MYSTERY_MACHINE.BOTTOM_VIEW			MAIN MODEL
REUSE : ☐ Stock ☑ Main Model	DESIGN BY: DOMESTIC STUDIO	TYPE: PROP	09/01/09



MYSTERY MACHINE - DOOR DETAIL

345-600

ACT:M SC: 13




FILENAME: 345600.MM13.MYSTERY_MACHINE.DOOR_DETAIL		
REUSE: ☐ Stock ☐ Main Model DESIGN BY: DON	TUDIO TYPE: PROP 09/01/09	



MYSTERY MACHINE – FRONT DOOR OPENED

345-600 ACT:M SC: 14

Notes: REVISED TO REFLECT TAIL PIPE 10.29.09



FILENAME: 345600.MM14.MYSTERY_MACHINE.FRONT_DOOR_OPENED			MAIN MODEL
REUSE : □ Stock ⊠ Main Model	DESIGN BY: DOMESTIC STUDIO	TYPE: PROP	10/29/09

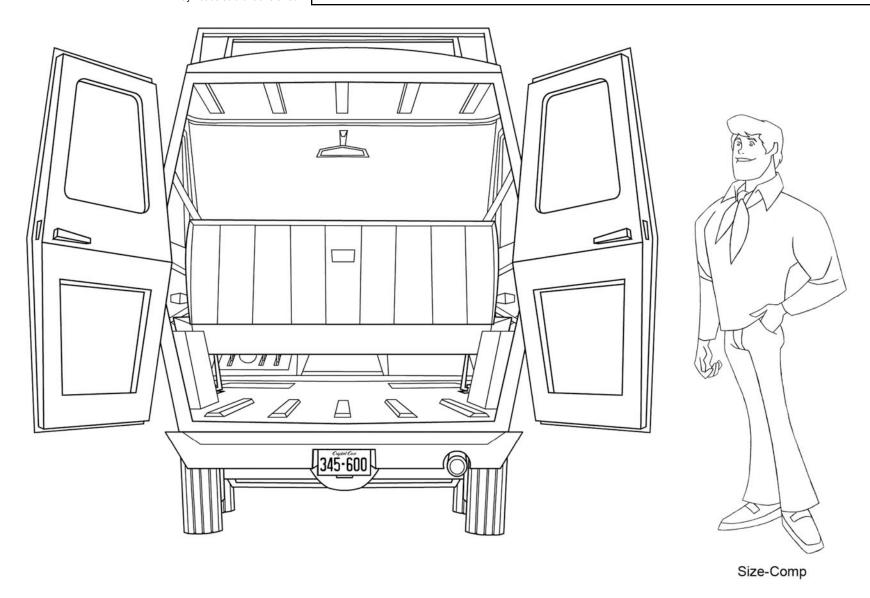


MYSTERY MACHINE - BACK DOOR OPENED

345-600

ACT:M | SC: 15

Notes: REVISED 11.03.09




FILENAME: 345600.MM15.MYSTERY_MACHINE.BACK_DOOR_OPENED		MAIN MODEL	
REUSE : ☐ Stock ☑ Main Model	DESIGN BY: DOMESTIC STUDIO	TYPE: PROP	11/03/09



MYSTERY MACHINE – 3/4 RIGHT DOWNSHOT

345-600 ACT:M SC: 16

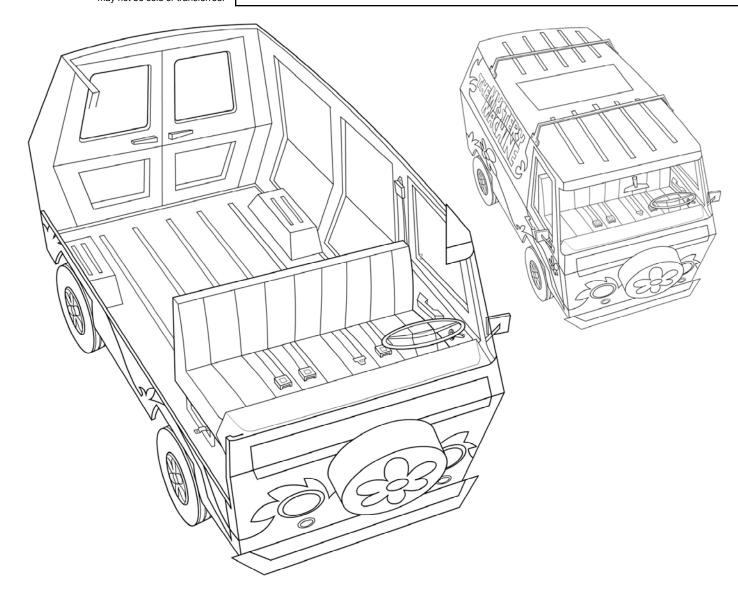


FILENAME: 345600.MM16.MYSTERY_MACHINE.3_4_RIGHT_DOWNSHOT	MAIN MODEL
REUSE: ☐ Stock ☑ Main Model DESIGN BY: DOMESTIC STUDIO TYPE: PROP	09/01/09



MYSTERY MACHINE - 3/4 RIGHT DOWNSHOT - INTERIOR

345-600 ACT:M SC: 17

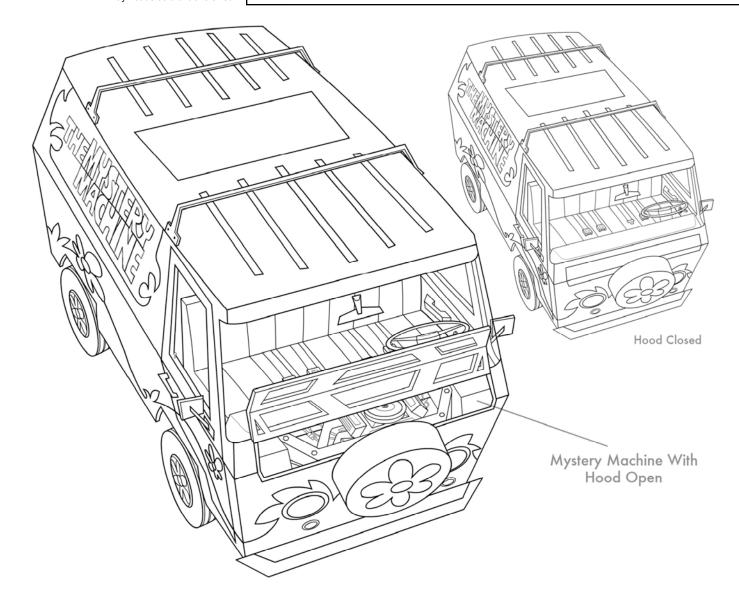


FILENAME: 345600.MM17.MYSTERY_MACHINE.3_4_RIGHT_DOWNSHOT.INTERIOR	MAIN MODEL
REUSE: ☐ Stock ☐ Main Model DESIGN BY: DOMESTIC STUDIO TYPE: PROP	09/01/09



MYSTERY MACHINE – HOOD OPEN – WITH ENGINE

345-600 ACT:M SC: 18



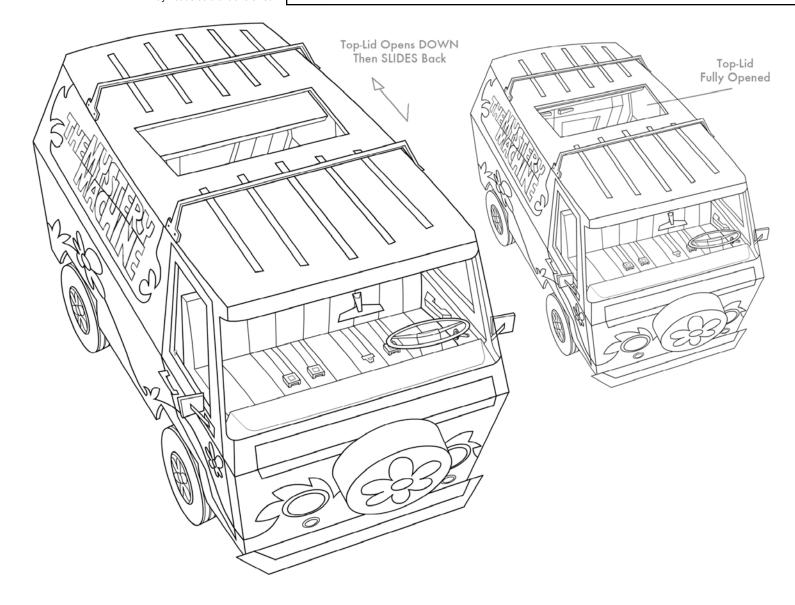
FILENAME: 345600.MM18.MYSTERY_MACHINE.HOOD_OPEN.WITH_ENGINE	MAIN MODEL
REUSE: ☐ Stock ☐ Main Model DESIGN BY: DOMESTIC STUDIO TYPE: PROP	09/01/09



MYSTERY MACHINE - SUNROOF - OPENED

345-600

ACT:M | SC: 19



FILENAME: 345600.MM19.MYSTERY_N	ACHINE.SUNROOF.OPENED		MAIN MODEL
REUSE: ☐ Stock ☑ Main Model	DESIGN BY: DOMESTIC STUDIO	TYPE: PROP	09/01/09




MYSTERY MACHINE – LICENSE PLATE DETAIL

345-600

ACT:M | SC: 20

Notes:



345-600

Detail Of License Plate Lettering

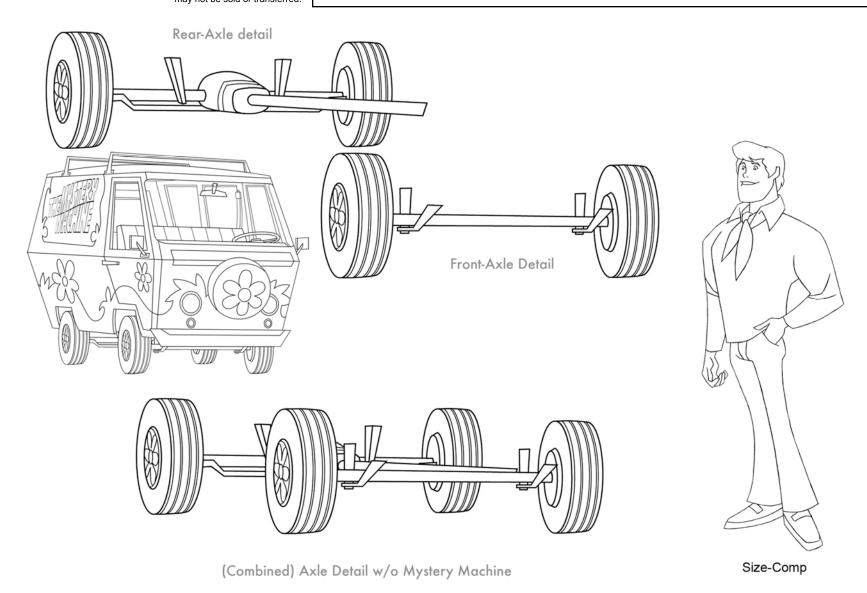
FILENAME: 345600.MM20.MYSTERY_M	ACHINE.LICENSE_PLATE_DETAIL	MAIN MODEL
REUSE : ☐ Stock ☑ Main Model	DESIGN BY: DOMESTIC STUDIO TYPE: PROP	11/03/09



MYSTERY MACHINE - AXLE DETAIL

345-600

ACT:M | SC: 21




FILENAME: 345600.MM21.MYSTERY_MACHINE.AXLE_DETAIL			MAIN MODEL
REUSE : ☐ Stock ☑ Main Model	DESIGN BY: DOMESTIC STUDIO	TYPE: PROP	11/03/09



MYSTERY MACHINE - HEADLIGHTS EFX

345-600 ACT:M SC: 22

Notes: REVISED 11.03.09



FILENAME: 345600.MM22.MYSTERY_M	IACHINE.HEADLIGHTS_EFX		MAIN MODEL
REUSE: ☐ Stock ☑ Main Model	DESIGN BY: DOMESTIC STUDIO	TYPE: PROP	11/03/09



INT. MYSTERY MACHINE – SEATBELT DETAIL WITH CHARACTERS

345-600 ACT:M SC: 23

Notes:

FOR SEATBELT REFERENCE ONLY
NOT ON MODEL - PLEASE FOLLOW STORYBOARD
AND CHARACTER MODELS FOR DESIGNS

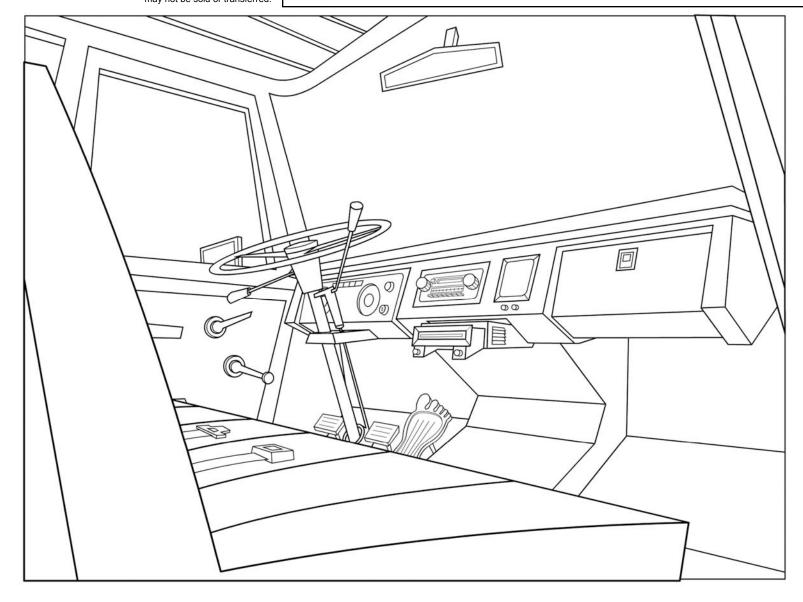
NOTE: Seatbelts Must ALWAYS Be ON The Characters In The Front-Seat When Driving The Mystery Machine NOTE: Characters That Sit In The Middle (Like Velma Above) Should Be Wearing The "Lap-Belt" Only At ALL Times When Vehicle Is Driving. Shoulder/Lap Belts For Additional Information About Seatbelts, Please Refer To - Mystery Machine/Seatbelt Detail Modelsheet.

FILENAME: 345600.MM23.INT.MYSTERY_MACHINE.SEATBELT_DETAIL_WITH_CHARACTERS		MAIN MODEL	
REUSE : ☐ Stock ☑ Main Model	DESIGN BY: DOMESTIC STUDIO	TYPE: PROP	11/02/09



INT. MYSTERY MACHINE - DASHBOARD

345-600 ACT:M SC: 24



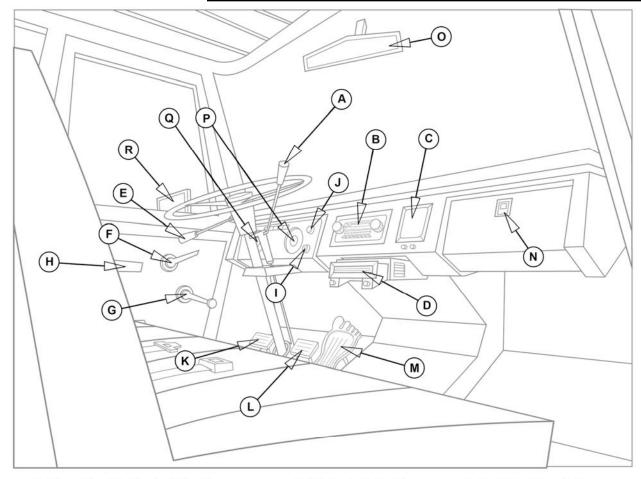
FILENAME: 345600.MM24.INT.MYSTERY_MACHINE.DASHBOARD			MAIN MODEL
REUSE: ☐ Stock ☑ Main Model	DESIGN BY: DOMESTIC STUDIO	TYPE: PROP	09/01/09



INT. MYSTERY MACHINE – DASHBOARD DETAIL

345-600

ACT:M SC: 25



- A. 3-Speed Gear (On Steering Column)
- B. Radio/Cassette Tuner
- C. G.P.S. Monitor/Various Monitor Screen
- D. CD/DVD Disc Player (Works With Monitor Screen)
- E. Turn Signal Lever
- F. Door Handle (Up=Open/Down=Closed)

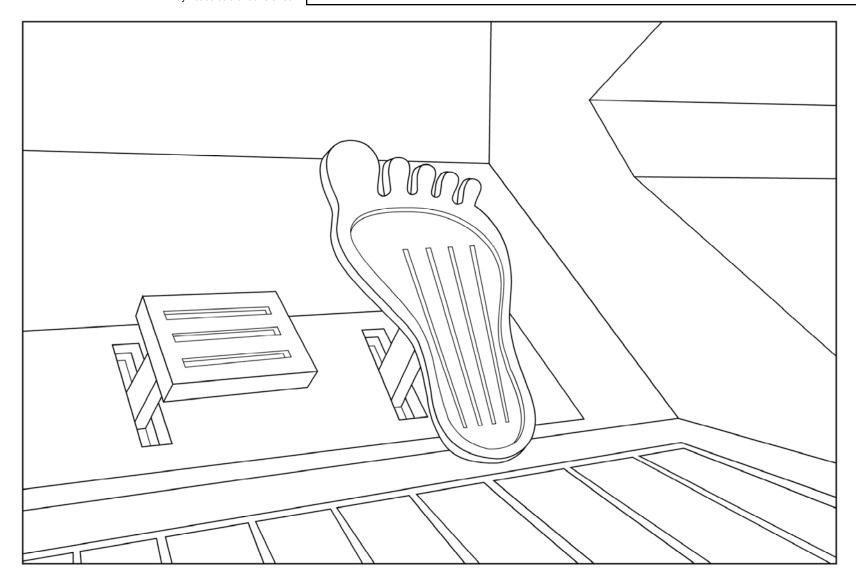
- G. Window Roller Handle
- H. Arm Rest
- I. Ignition Port (For Key)
- J. Windsheild Wiper Knob
- K. Clutch Pedal
- L. Brake Pedal

- M. "Goofy-Foot" Gas Pedal
- N. Push-Button Glove Box
- O. Rear-View Mirror (Mounted On Glass)
- P. Speedometer/Odometer
- Q. Gas/Oil/Temp Gauge (Not shown)
- R. Left-Sideview Mirror (Exterior)



MYSTERY MACHINE - GAS BRAKE PEDAL

345-600 ACT:M SC: 26



FILENAME: 345600.MM26.MYSTERY_MACHINE.GAS_BRAKE_PEDAL	MAIN MODEL
REUSE: ☐ Stock ☑ Main Model DESIGN BY: DOMESTIC STUDIO TYPE: PROP	09/01/09

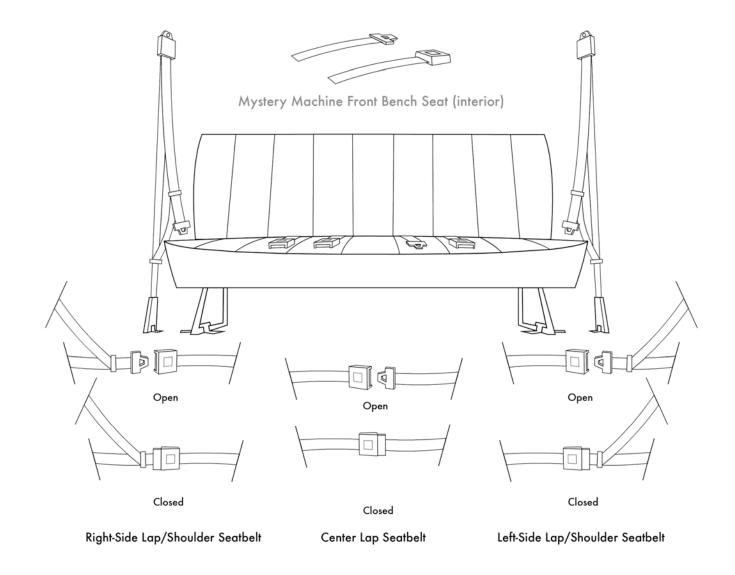


INT. MYSTERY MACHINE – SEATBELT DETAIL

345-600

Notes:

DETAIL ACT:M SC: 27



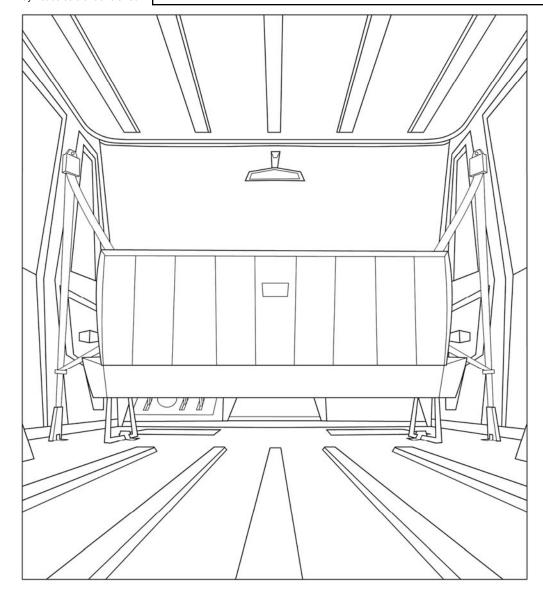
 FILENAME: 345600.MM27.INT.MYSTERY_MACHINE.SEATBELT_DETAIL
 MAIN MODEL

 REUSE: ☐ Stock ☐ Main Model DESIGN BY: ☐ DOMESTIC STUDIO
 TYPE: PROP
 09/01/09



MYSTERY MACHINE - BACKSIDE OF SEAT

345-600 ACT:M SC: 28

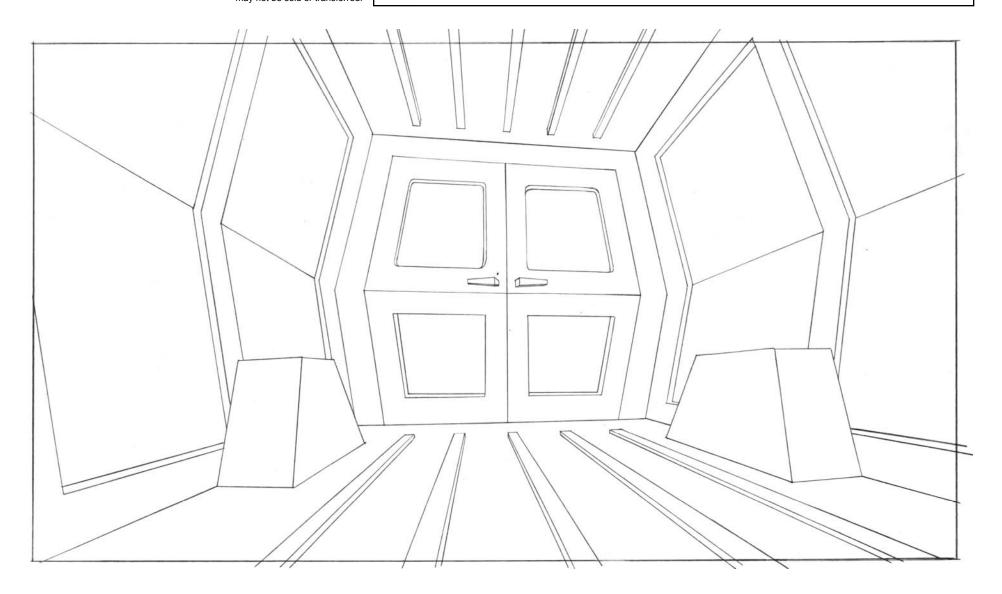


FILENAME: 345600.MM28.MYSTERY_MACHINE.BACKSIDE_OF_SEAT			MAIN MODEL
REUSE : ☐ Stock ☑ Main Model	DESIGN BY: DOMESTIC STUDIO	TYPE: PROP	10/05/09



INT. MYSTERY MACHINE – VIEW TOWARD REAR DOORS

345-600 ACT:M SC: 29



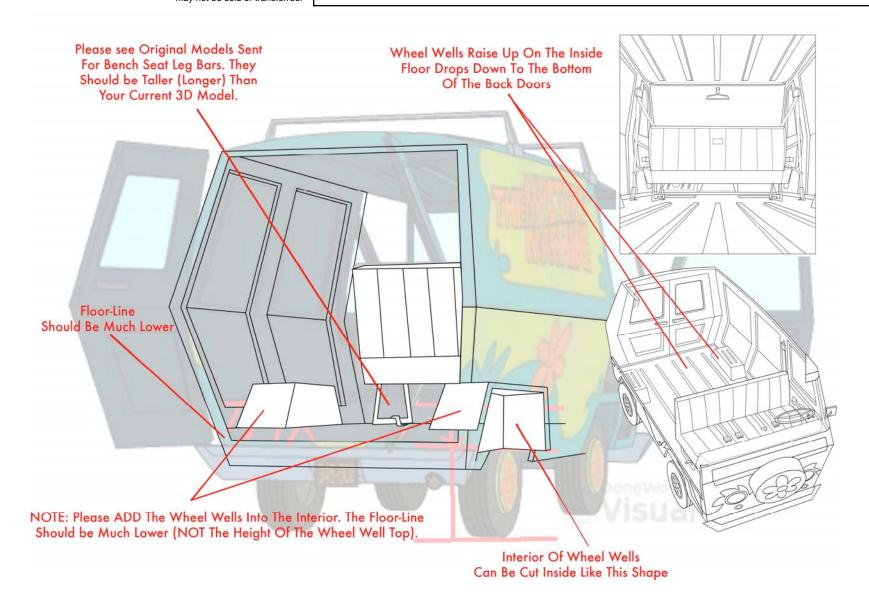
FILENAME: 345600.MM29.INT.MYSTERY_MACHINE.VIEW_TOWARD_REAR_DOORS			MAIN MODEL
REUSE: ☐ Stock ☑ Main Model	DESIGN BY: DOMESTIC STUDIO	TYPE: PROP	10/05/09



MYSTERY MACHINE - WHEEL WELL DETAIL

345-600

ACT:M | SC: 30



FILENAME: 345600.MM30.MYSTERY_M	ACHINE.WHEEL_WELL_DETAIL		MAIN MODEL
REUSE : □ Stock ⊠ Main Model	DESIGN BY: DOMESTIC STUDIO	TYPE: PROP	11/03/09




MYSTERY MACHINE - OPACITY - BIG

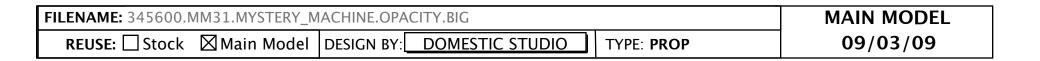
345-600 ACT:M SC: 31

Notes:

BIG:

THIS SIZE ON SCREEN OR BIGGER, WINDOW AT 15 % OPACITY WHEN CLOSED.







Notes:

MYSTERY MACHINE - OPACITY - MEDIUM

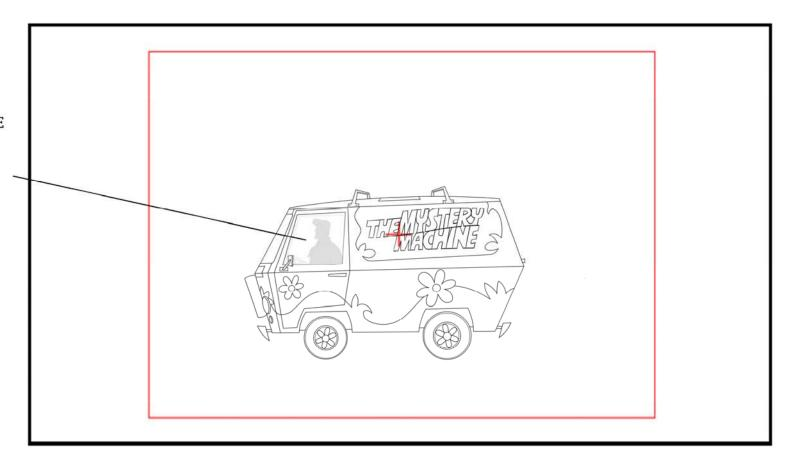
345-600

ACT:M

SC: 32

MEDIUM:

BETWEEN THIS SIZE ON SCREEN AND "SMALL" SIZE, WINDOW AT 80 % OPACITY WHEN CLOSED.

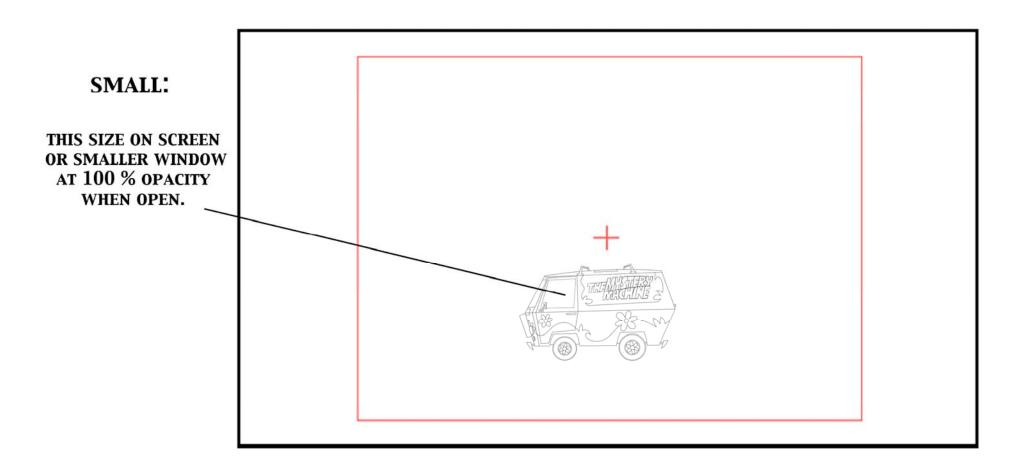


FILENAME: 345600.MM32.MYSTERY_M	MAIN MODEL	
REUSE: ☐ Stock ☑ Main Model	DESIGN BY: DOMESTIC STUDIO TYPE: PROP	09/03/09



MYSTERY MACHINE - OPACITY - SMALL

345-600 ACT:M SC: 33



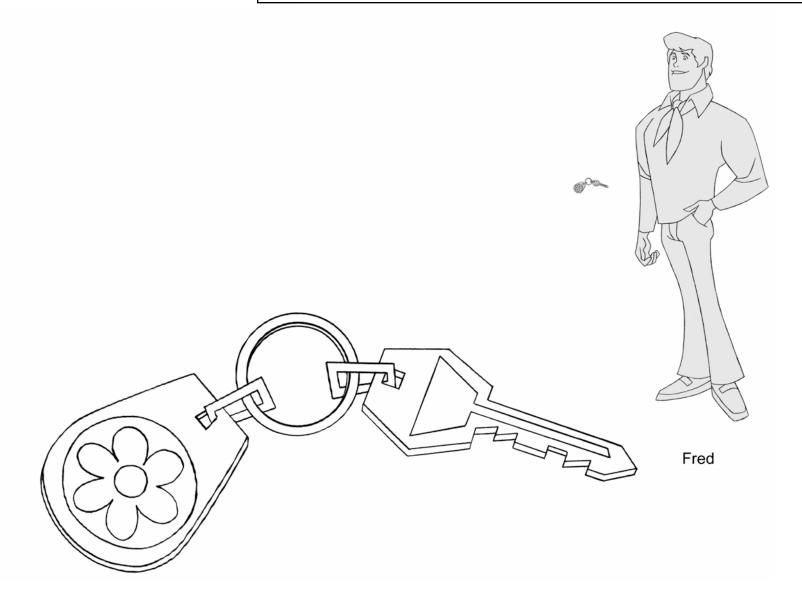
FILENAME: 345600.MM33.MYSTERY_MACHINE.OPACITY.SMALL			MAIN MODEL
REUSE : □ Stock ⊠ Main Model	DESIGN BY: DOMESTIC STUDIO	TYPE: PROP	09/03/09



MYSTERY MACHINE - KEY

345-600

ACT:M SC: 34



FILENAME: 345600.MM34.MYSTERY_MACHINE.KEY			MAIN MODEL
REUSE: ☐ Stock ☐ Main Model [DESIGN BY: DOMESTIC STUDIO	TYPE: PROP	10/16/09